

NATURE'S RELIEF

#### **B2B Transparency Report**

**Reviewed by Saphe:** 06/06/2024

Producer: Coastal Green CBD LLC

**Product Name:** Coastal Green – 10mg Delta 9 Berry Blast Gummy

**Batch ID:** (RE85)G194 **Product Expiration:** 05/21/2025



#### Seed/Clone

Verified	Licensed	Certified
Lab COA	Producer	Seed









Lab COA	Producer	Practices
Verified	Licensed	Cultivation















01. Seed/Clone Documentation	
Supplier Name:	Confidential
Lab Name:	N/A



03. Extract Documentation	
Supplier Name:	Confidential
Lab Name:	Gobi Hemp, CO

04. Final Formulation	
Supplier Name:	Confidential
Lab Name:	Gobi Hemp, CO

License	Verified (Y/N)
Colorado Industrial Hemp	Yes

License	Verified (Y/N)
Colorado Industrial Hemp	Yes

License	Verified (Y/N)
- Colorado Food Manufacturer - Tennessee Food Processor License	Yes

License	Verified (Y/N)
Tennessee Food Processor License	Yes

Testing Documentation	Verified (Y/N)

Testing Documentation	Verified (Y/N)
Potency	Yes

Testing Documentation	Verified (Y/N)
Potency: THC & CBD	Yes

Testing Documentation	Verified (Y/N)
Potency: THC & CBD	Yes
Pesticides	Yes
Heavy Metals	Yes
Mycotoxins	Yes
Mold/Microbials	Yes

Certifications	Verified (Y/N)
USDA Organic	Yes

Certifications	Verified (Y/N)	
USDA Organic	Yes	

Certifications	Verified (Y/N)
GMP Certified	Yes
Kosher	Yes
ISO 9001:2015	Yes
FDA Registered	Yes
Non-GMO	Yes

Certifications	Verified (Y/N)

### **Gobi Hemp - Certificate of Analysis**



Manifest: 2405310002

Sample ID: 1A-GHEMP-2405310002-0001

Sample Name: 10mg Delta 9 Berry Blast Gummy - (RE85)G194

Sample Type: Infused (edible) Client ID: CID-50292

Client: Coastal Green CBD LLC

PO Box 8148 Myrtle Beach SC 29578 Address:

**Test Performed:** Potency

Report No: P-2405310002-V1

Receive Date: 2024-05-31 Test Date: 2024-05-31 Report Date: 2024-05-31 Sample Condition: Good Method Reference: GH-OP-06

Scope: The content of 21 cannabinoids was determined by an in-house developed method certified by CDPHE for solvent extraction followed by High Performance Liquid Chromatography with Diode Array Detection.

	mg/unit	mg/g	percent
Total THC	10.01	2.86	0.29
Total CBD	ND	ND	ND
Total CBG	ND	ND	ND
Total Cannabinoids	10.01	2.86	0.29
Total THC:CBD Ratio		NA	
Net Weight (g)		3.50	

Total CBD = CBD + (CBDA x 0.877); Total CBG = CBG + (CBGA x 0.877) Total THC =  $\Delta^9$  THC + (THCA x 0.877)

mg/unit	mg/g	percent
ND	ND	ND
T	T	Т
ND	ND	ND
10.01	2.86	0.29
ND	ND	ND
	ND N	ND         ND           ND         ND

Lab Comments:

2024-05-31

Michael McNulty Lead Analyst

Date



This report has been prepared by Gobi Hemp Laboratory exclusively for our Client and their Authorized Representatives. All analytical work is conducted in accordance with a mutually agreed upon scope of work and the terms and conditions as expressed in the Gobi Hemp Laboratory Service Agreement. This report is not to be reproduced in whole or in part without prior written approval. The results shown on this report relate only to the samples submitted to the laboratory. Estimated Uncertainty available upon request. Only cannabinoids included in the table above are ISO/IEC 17025:2017 accredited.



### Gobi Hemp

### **Microbial Contaminant Report - Certificate of Analysis**



Manifest: 2405230001

Sample ID: 1A-GHEMP-2405230001-0001

Sample Name: 10mg Delta 9 Berry Blast Gummy - (RE85)G194

Sample Type: Infused (edible)
Client ID: CID-50292

Client: Coastal Green CBD LLC

Address: PO Box 8148 Myrtle Beach SC 29578

Test Performed: Hemp Lab

**Report No:** M-2405230001-V1

 Receive Date:
 2024-05-23

 Test Date:
 2024-05-24

 Report Date:
 2024-05-29

Sample Condition: Good

Method Reference: MBH-OP-02, MBH-OP-03,

MBH-OP-05, MBH-OP-10,

MBH-OP-11

Scope: Contaminant testing for the identified pathogens Salmonella spp. and Shiga Toxin Virulence Genes, O26,O45, O103, O111, O121, O145 and O157:H7 serogroups of Escherichia coli (STEC) was performed through Polymerase Chain Reaction (PCR) presumptive experimentation, and confirmed through cultural methodology where applicable. Results for Salmonella spp. and STEC are represented as a negative or positive determination, a negative result indicating no detection of the respective contaminant.

Total Yeast and Mold Count (TYMC)/Total Aerobic Count(TAC)/Total Coliform Count (TCC) were determined through 3M™ Petrifilm™ plating technology. The TYMC/TAC/TCC is represented as a count in colony forming units per gram (cfu/g).

Microbial Contaminants	Results
Salmonella spp.	ND
STEC	ND
Total Yeast and Mold	<100 CFU/g
Total Aerobic	<100 CFU/g
Total Coliform	<100 CFU/g

STEC - shiga toxin-producing *Escherichia coli*; TYMC - total yeast and mold count; TAC - Total Aerobic Count; TCC - Total Coliform Count; NT - Not Tested;

Lab Comments:

Jane Jane

2024-05-29

Date

Kristen Kenworthy, Laboratory Operations Manager



This report has been prepared by Gobi Hemp Laboratory exclusively for our Client and their Authorized Representatives. All analytical work is conducted in accordance with a mutually agreed upon scope of work and the terms and conditions as expressed in the Gobi Hemp Laboratory Service Agreement. This report is not to be reproduced in whole or in part without prior written approval. The results shown on this report relate only to the samples submitted to the laboratory. Estimated Uncertainty available upon request.



# **Gobi Hemp**

## **Analytical Report - Certificate of Analysis**



Manifest: 2405230001

Sample ID: 1A-GHEMP-2405230001-0001

Sample Name: 10mg Delta 9 Berry Blast Gummy - (RE85)G194

Sample Type: Infused (edible)
Client ID: CID-50292

Client: Coastal Green CBD LLC

Address: PO Box 8148 Myrtle Beach SC 29578

Test Performed: Hemp Lab

**Report No:** R-2405230001-V1

 Receive Date:
 2024-05-23

 Test Date:
 2024-05-23

 Report Date:
 2024-05-31

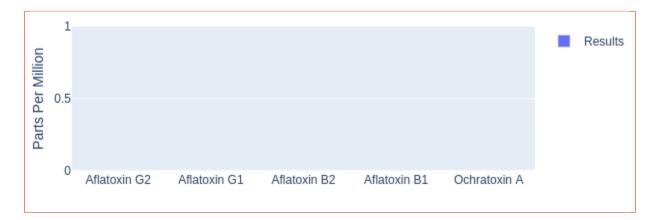
 Sample Condition:
 Good

Method Reference: GH-OP-16

Scope: Ochratoxin and Total Aflatoxin were quantified using liquid chromatography coupled to multiple mass spectrometry (LC-MS/MS) equipped with electrospray ionization (ESI) in positive mode after sample extraction. Identification was based on the retention time of each compound and the product mass generated using single reaction monitoring (SRM). Quantitation was determined using external calibration.

Mycotoxins	LOD (ppm)	LOQ (ppm)	Reporting Limits (ppm)	Parts Per Million (ppm)
Aflatoxin G2	0.0019	0.0050	0.0050	ND
Aflatoxin G1	0.0011	0.0050	0.0050	ND
Aflatoxin B2	0.0017	0.0050	0.0050	ND
Aflatoxin B1	0.0015	0.0050	0.0050	ND
Ochratoxin A	0.0033	0.0050	0.0050	ND

ND - not detected; T - trace; ULOQ - upper limit of quantitation; LOD - limit of detection; LOQ - limit of quantitation



Lab Comments:

Jan Jan Jan

2024-05-31

Date

Kristen Kenworthy, Laboratory Operations Manager



This report has been prepared by Gobi Hemp Laboratory exclusively for our Client and their Authorized Representatives. All analytical work is conducted in accordance with a mutually agreed upon scope of work and the terms and conditions as expressed in the Gobi Hemp Laboratory Service Agreement. This report is not to be reproduced in whole or in part without prior written approval. The results shown on this report relate only to the samples submitted to the laboratory. Estimated Uncertainty available upon request.



### **Gobi Hemp - Certificate of Analysis**



Manifest: 2405230001

1A-GHEMP-2405230001-0001 Sample ID:

Sample Name: 10mg Delta 9 Berry Blast Gummy - (RE85)G194

Sample Type: Infused (edible) CID-50292 Client ID:

Coastal Green CBD LLC Client:

PO Box 8148 Myrtle Beach SC 29578 Address:

Test Performed: Hemp Lab

PE-2405230001-V1 Report No:

Receive Date: 2024-05-23 Test Date: 2024-05-23 Report Date: 2024-05-31 Sample Condition: Good Method Reference: GH-OP-11

Scope: The content of 60 pesticides were quantified using liquid chromatography coupled to multiple mass spectrometry (LC-MS2) equipped with electrospray ionization (ESI) in positive mode after sample extraction using methodology based on AOAC 2007 and EN 15662 standard procedures. Identification was based on the retention time of each compound and the product mass generated using single reaction monitoring (SRM), and quantitation was determined using external standard calibration.

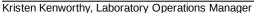
Analyte	Reporting Level μg/g	μg/g	Analyte	Reporting Level µg/g	μg/g
Avermectin B1a	0.1	ND	Hexythiazox	0.1	ND
Acephate	0.1	ND	Imazilil	0.1	ND
Acetamiprid	0.1	ND	Imidacloprid	0.1	ND
Aldicarb	0.1	ND	Kresoxim Methyl	0.1	ND
Azoxystrobin	0.1	ND	Malathion	0.1	ND
Bifenazate	0.1	ND	Metalaxyl	0.1	ND
Bifenthrin	0.1	ND	Methiocarb	0.1	ND
Boscalid	0.1	ND	Methomyl	0.1	ND
Captan	0.1	NT	Mevinphos*	0.1	ND
Carbaryl	0.1	ND	MGK-264	0.1	NT
Carbofuran	0.1	ND	Myclobutanil	0.1	ND
Chlorantraniliprole	0.1	ND	Oxamyl	0.1	ND
Chlordane	0.1	NT	Paclobutrazol	0.1	ND
Chlorpyrifos	0.1	ND	Pentachloronitrobenzene	0.1	ND
Clofentazine	0.1	ND	Permethrin*	0.1	ND
Coumaphos	0.1	ND	Imidan(Phosmet)	0.1	ND
Baythroid (Cyfluthrin)*	0.1	NT	Piperonyl Butoxide	0.1	ND
Cypermethrin*	0.1	NT	Propiconazole	0.1	ND
Dichlorvos	0.1	ND	Propuxor	0.1	ND
Diazinon	0.1	ND	Pyrethrin*	0.1	ND
Dimethoate	0.1	ND	Pyridaben	0.1	ND
Dimethomorph*	0.1	ND	Spinetoram	0.1	ND
Prophos	0.1	ND	Spinosad*	0.1	ND
Etofenprox	0.1	ND	Spiromefesin	0.1	ND
Etoxazole	0.1	ND	Spirotetramat	0.1	ND
Fenhexamid	0.1	ND	Spiroxamine	0.1	ND
Fenoxycarb	0.1	ND	Tebuconazole	0.1	ND
Fenpyroximate	0.1	ND	Thiacloprid	0.1	ND
Fipronil	0.1	ND	Thiamethoxam	0.1	ND
Flonicamid	0.1	ND	Trifloxystrobin	0.1	ND
Fludioxonil	0.1	ND			

NT - not tested; ND - not detected above Reporting Level; T - trace; \* Total of Isomers NT - not tested; ND - not detected above Reporting Level; T - trace; \* Total of Isomers

Lab Comments:

2024-05-31

Date





# **Gobi Hemp**

## **Analytical Report - Certificate of Analysis**



Manifest: 2405230001

Sample ID: 1A-GHEMP-2405230001-0001

Sample Name: 10mg Delta 9 Berry Blast Gummy - (RE85)G194

Sample Type: Infused (edible)
Client ID: CID-50292

Client: Coastal Green CBD LLC

Address: PO Box 8148 Myrtle Beach SC 29578

Test Performed: Hemp Lab

Intended Use: Inhaled or Audited Product

2024-05-23

**Report No:** MT-2405230001-V1

Test Date: 2024-05-24
Report Date: 2024-05-25
Sample Condition: Good

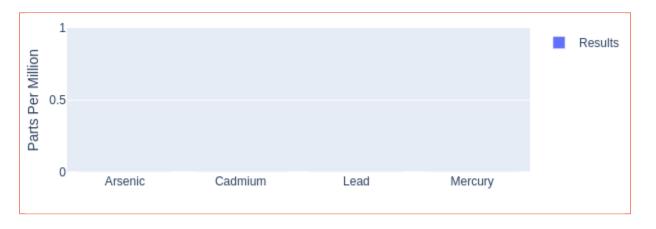
Receive Date:

Method Reference: GH-OP-17

Scope: Arsenic, Cadmium, Lead and Mercury were determined by an Inductively Coupled Plasma Mass Spectrometer (ICP-MS) using an in-house developed method.

Elemental Impurities	LOD (ppm)	LOQ (ppm)	Parts Per Million (ppm)
Arsenic	0.007	0.025	ND
Cadmium	0.003	0.01	ND
Lead	0.003	0.01	ND
Mercury	0.0009	0.003	ND

ND - not detected; T - trace; ULOQ - upper limit of quantitation; LOD - limit of detection; LOQ - limit of quantitation



Lab Comments:

2024-05-25

Michael McNulty Lead Analyst Date



This report has been prepared by Gobi Hemp Laboratory exclusively for our Client and their Authorized Representatives. All analytical work is conducted in accordance with a mutually agreed upon scope of work and the terms and conditions as expressed in the Gobi Hemp Laboratory Service Agreement. This report is not to be reproduced in whole or in part without prior written approval. The results shown on this report relate only to the samples submitted to the laboratory. Estimated Uncertainty available upon request. Sample(s) tested at Gobi Analytical.

• Gobi Hemp •

